# Albilad Saudi Sovereign Sukuk ETF



# The Objective of the Fund

Albilad Saudi Sovereign Sukuk ETF seeks to simulate the performance of Albilad IdealRatings Saudi sovereign Sukuk index, which includes Saudi Riyals denominated Sukuk, listed in the Saudi Stock Main Market (Tadawul), with a maturity of 3 months or more and linked to a market maker. The fund will also seek to distribute monthly dividends to unit holders.

### Fund Information as Follows

Fund Start Date:	21 August 2020			
Unit Price Upon Offering: 10 SAR				
Size of the Fund:	121,931,991SAR			
Type of the Fund:	ETF			
Currency of the Fund:	Saudi Riyal			
Level of Risk:	Low to Medium			

Benchmark: Albilad IdealRating Saudi Domestic Sovereign Sukuk Index

Number of Distributions (If any): Monthly

Percentage of Fees for the Management of the Invested Fund (If any):-

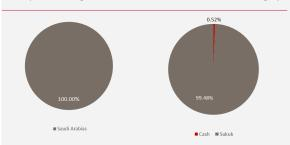
The Investment Advisor and Fund Sub-Manager (If any): -

The Number of Days of the Weighted Average (If any): -

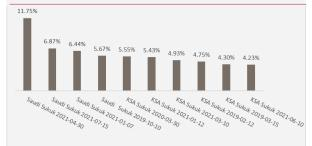
# Details of the Fund's Ownership Investments

# Full Ownership:100%Usufruct Right:0.00%

A Graph Indicating the Fund's Asset Distribution (Sector/Geographic)



A Graph Indicating the Top 10 Investments of the Fund



#### **Contact Information as Follows**

Phone Number: 920003636

Website: http://www.albilad-capital.com/En/AssetManagement

Email: clientservices@albilad-capital.com

# Revenue

	3 Months (End current quarter)	YTD	One Year	3 Years	5 Years
Fund Performance	-1.86%	-9.29%	-9.29%	-	-
Benchmark Performance	-2.66%	-10.16%	-10.16%	-	-
Performance Difference	0.80%	0.90%	0.90%	-	-
Yearly Fund Performance					
YTD	2021 2020	2019	2018	201	7

	ΠD	2021	2020	2015	2010	2017
Fund	-9.29%	-5.10%	0.43%	-	-	-
Benchmark	-10.16%	-3.67%	3.19%	-	-	-
Difference	0.90%	-1.43%	-2.76%	-	-	-

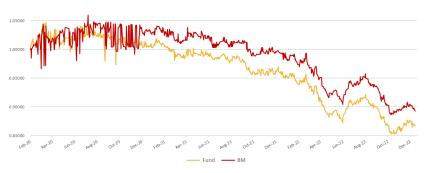
# **Cash Distributions**

	YTD	2021	2020	2019	2018	2017
Fund	3.28%	3.06%	2.67%	-	-	-
Portormanco and Picks						

#### Performance and Risks

Performance and risk standards	3 Months (End current quarter)	YTD	One Year	3 Years	5 Years
Standard Deviation	3.40%	6.32%	6.32%	-	-
Sharp Indicator	-0.94	-1.96	-1.96	-	-
Tracking Error	0.35%	0.32%	0.32%	-	-
Beta	0.82	0.69	0.69	-	-
Alpha	0.00	-0.03	-0.03	-	-
Information Index	2.28	2.76	2.76	-	-

## Graph Showing Performance Since Inception



#### Price Information as of the End of the Relevant Quarter (December/2022)

	Value
Unit Price (as at the end of the Relevant Quarter)	8.6477Saudi Riyals
Change in Unit Price ( Compared to the previous Quarter)	-1.86%
Dual Unit Price for Money Market Funds, and Debt Instruments Funds with Fixed Income (If any)	- Saudi Riyals
Total Units of the Fund	14,100,000 Units
Total Net Assets	121,931,991Saudi Riyals
(P/E) Ratio (If any)	-

#### Fund Information as of the End of the Relevant Quarter (December/2022)

	Value	%
Total Expense Ratio (TER)	37,377.53	0.03% (From the average of the net asset value)
Borrowing Percentage (if any)	-	0.00% (From the total of the net asset value)
Dealing Expenses	-	0.00% (From the average of the net asset value)
Investment of the fund manager (If any)	2,203,097.60	1.81% (From the net asset of the fund)
Distributed Profits	561,321	0.47% (From the average of the net asset value)



Disclaimer: Past performance of the fund is no guide to future performance and the value of investments and income from them can fall as well as rise. Where included, benchmark and index data included in this document are provided for illustrative purposes only To ensure proper understanding of the product and its suitability to the investor's risk profile, it is strongly recommend that the investor read the agreement and the terms and conditions of the fund. All rights reserved to Allizida investment Company 2022 (Commercial Registration No. 1010240489) dated 10/07/2017 G, 10/16/1438 H, and is regulated by Saudi Arabia's Capital Market Authority (license No. 08100-37) dated 01/08/1428H 14/08/2007